

system.

# DEPARTMENT OF MEDICAL IMAGING TECHNOLOGY RADIOLOGIC TECHNOLOGY PROGRAM BLENDED OR ONLINE TEXTBOOK & SUPPLY LIST

Keep all books for entire program.

You will need them all to study for the Registry Examination

**Laptop Computer (required for all students)** See below configuration. Tablets and other operating systems outside of those listed below will not function with the applications used by the program (i.e. Chromebook will NOT work for program criteria). All students must also retain a webcam (see below.)

### Computer Requirements for Online and Resident Courses

Recommended PC Hardware Configuration	Recommended Mac Hardware Configuration
Windows 10 or 11 Operating System; Chrome OS 104.0.5112.83 or higher	macOS 10.12 to 12.0+ or higher
	Intel Core i3/i5/i7/i9 processor
Intel Core i3/i5/i7/i9 processor	8 gigabytes (GB) RAM (64-bit)
8 gigabytes (GB) RAM (64-bit)	Intel Series 3000 graphics card
Intel Series 3000 graphics card	10 GB free disk space
10 GB free disk space	Monitor with 1024x768 resolution or higher
Monitor with 1024x768 resolution or higher	Internet connection (broadband) 20mbps or higher
Internet connection (broadband) 20mbps or higher	Printer, microphone, speakers, web camera
Printer, microphone, speakers, web camera	Software – Microsoft Office, Adobe Reader All students have free access to install Microsoft Office suite on their computers.
Software – Microsoft Office, Adobe Reader All students have free access to install Microsoft Office suite on their computers.	
Note: Windows 10/11 "S mode" is not a compatible operating	

It is recommended students use Mozilla Firefox or Google Chrome as their internet browser when using the Moodle Learning Management System. Students who are registered to take McGraw-Hill-based courses, please note that iPads and Android tablets are not supported. Students who do not possess the recommended computer requirements are not eligible to register for online courses.

#### Semester 2 -REQUIRED newest edition textbooks required by the first day of class.

### **Lead Letter Markers (required for all students)**

Students will utilize letter markers in both lab and clinical, as well as in the field as a registered technologist. The student MUST have a set of markers for the first day of the first procedures lab. Student is encouraged to buy more than one pair, as they are easy to lose. Students should get plain markers with NO decorative markings whatsoever. Student should get the "LEFT" marker to be blue and the "RIGHT" marker to be red. Student MUST also get markers that reflect their initials; i.e. Sally May Ride would get initials "SMR" on each letter marker. Please use the template as shown on the right. You should get the marker with 3 initials if you have them, otherwise two initials is fine. The student can purchase these online – make sure to order in time to arrive by day one of Semester 2.



Calculator-Texas Instrument TI30XA



American Society of Radiologic Technologist Student Membership

https://www.asrt.org


Instructor will give guidance on membership during IMG 1301 Intro to Imaging and Patient care course



### Patient Care in Radiography, 10<sup>th</sup> Edition


Ruth Ann Ehrlich, RT (R) (Author), Dawn M. Coakes, BS, RT (R)(CT)

ISBN: 9780323654401



### Bontrager's Textbook of Radiographic Positioning and Related Anatomy, 10th Edition


John Lampignano & Leslie E. Kendrick (Author) Textbook option ISBN: 9780323653671 e-book option ISBN: 9780323696531



# Bontrager's Workbook Radiographic Positioning and Related Anatomy, 10th Edition

John Lampignano & Leslie E. Kendrick (Author)

ISBN: 9780323694230



### Radiologic Science for Technologists: Physics, Biology, and Protection 12th Edition

Stewart C. Bushong (Author) Textbook ISBN: 9780323661348 e-book option ISBN: 9780323790307



# Workbook Radiologic Science for Technologists: Physics, Biology, and Protection 12th Edition

Stewart C. Bushong (Author) Textbook ISBN: 9780323709736 e-book option ISBN: 9780323709750




### Merrill's Pocket Guide to Radiography 14th Edition

Bruce W. Long, MS, RT(R)(CV), FASRT & Barbara J. Smith, MS, RT(R)(QM), FASRT,

FAEIRS (Author)

ISBN: 9780323597036




#### Semester 3

### E\*Value Clinical Reporting System Account

Registration URL: Clinical Coordinator will supply you with information for access.


### **Digital Radiography in Practice**

Quinn B. Carroll (Author) ISBN: 9780398092719



### Student Workbook for Digital Radiography in Practice


Quinn B. Carroll (Author) ISBN: 9780398092986



### **Semester 5**

Mosby's Comprehensive Review of Radiography: The Complete Study Guide and Career Planner 7<sup>th</sup> Edition

William J. Callaway ISBN: 9780323354233



Revised: 4/11/2022 ~mam